



# ALLAN CANTANDO Chief of Police

### CITY COUNCIL REPORT



January - September 2015

### PART 1 CRIME

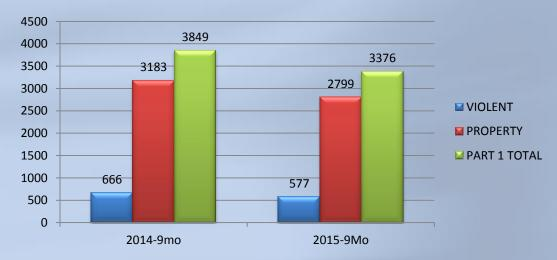
# PART 1 CRIME STATISTICS 2014 vs. 2015

	Jan-Sep 2014 Total	Jan-Sep 2015 Total	#Change 2014 - 2015	%Change 2014 - 2015	
*HOMICIDE	6	5	-1	-16.7%	
RAPE	46	41	-5	-10.9%	
ROBBERY	236	203	-33	-14.0%	
AGGRAVATED ASSAULT	378	328	-50	-13.2%	
TOTAL VIOLENT CRIME	666	577	-89	-13.4%	
BURGLARY	991	681	-310	-31.3%	
THEFT	1408	1389	-19	-1.3%	
AUTO THEFT	784	729	-55	-7.0%	
TOTAL PROPERTY CRIME	3183	2799	-384	-12.1%	
TOTAL PART 1 CRIME	3849	3376	-473	-12.3%	
ARSON	37	30	-7	-18.9%	
ADULT ARRESTS	2653	3235	582	21.9%	
JUVENILE ARRESTS	505	465	-40	-7.9%	
TOTAL ARRESTS	3158	3700	542	17.2%	
*Murder & Nonnegligent Manslaughter as reported in FBI UCR tables					

PART 1 CRIME 2012 - 2014



PART 1 CRIME 9-Months 2014 vs 2015



# UCR REPORTED PART 1 CRIME / CLEARANCES 2011 – 2015 (9mo)

	2014	2042	2042	204.4	2045 0	*2042 No. III Classes - Date
	2011	2012	2013	2014		*2013 Nat'l Clearance Rate
HOMICIDE	5	10	12	9	5	
CLEARANCE	6	6	6	5	6	
Clearance Rate	120%	60%	50%	56%	120%	61.3%
RAPE	21	29	25	59	41	
CLEARANCE	11	12	9	23	13	
Clearance Rate	<b>52%</b>	41%	36%	39%	32%	34.2%
ROBBERY	290	372	352	320	203	
CLEARANCE	88	109	92	81	60	
Clearance Rate	30%	29%	26%	25%	30%	28.9%
AGR ASSAULT	502	657	557	466	328	
CLEARANCE	257	305	267	218	181	
Clearance Rate	51%	46%	48%	47%	55%	54.8%
BURGLARY	1,335	1741	1351	1317	681	
CLEARANCE	98	117	95	63	47	
Clearance Rate	7%	7%	7%	5%	7%	11.8%
THEFT	1,571	1920	1872	1850	1389	
CLEARANCE	368	361	251	241	154	
Clearance Rate	23%	19%	13%	13%	11%	21.2%
MVTHEFT	967	1094	1217	1023	729	
CLEARANCE	103	112	129	131	98	
Clearance Rate	11%	10%	11%	13%	13%	10.7%
ARSON	56	51	61	43	30	
CLEARANCE	7	4	6	8	5	
Clearance Rate	13%	8%	10%	19%	17%	19.9%

http://www.fbi.gov/about-us/cjis/ucr/crime-in-the-u.s/2013/crime-in-the-u.s.-2013/tables/table-25/table\_25\_percent\_of-offenses\_cleared\_by\_arrest\_by\_population\_group\_2013.xls Cities (100,000 - 249,999)

### **BUREAU OF SUPPORT SERVICES**

# **VOLUNTEER PROGRAM 2015 – 9 Months**

•APD Volunteers have worked a total of 8,705.09 hours

Field Services 6955.14

Investigations 166.58

Professional Standards 13.39

Records 1569.98

•The value of the work provided is: \*\$202,741.55

Decoy Patrol Car Program is functioning 6 days a week.

<sup>\*</sup> Based on \$23.29 an hour

# ANIMAL SERVICES KENNEL STATISTICS 2015 – 9 Months

<u>INTAKES</u>						
	CAT	DOG	OTHER	TOTAL		
TOTAL	1287	1420	156	2863		
	ANIMALS ADOPTED					
	CAT DOG OTHER TOTAL					
ADOPTED	356	385	22	763		

<u>OUTCOMES</u>					
	CAT	DOG	OTHER	TOTAL	
ADOPTION	356	385	22	763	
EUTH	224	294	8	526	
FOSTER	134	86	2	222	
RESCUE	265	299	29	593	
RTO	6	299	1	306	
OTHER	196	90	94	380	
TOTAL	1181	1453	156	2790	

Animals on hand on Sept 30, 2015 - 299

Animal Control Calls for Service - 2,109

2015 - 9 Months

70 Volunteers worked 1,529 Hours

\*Value of work provided: \$35,610.41

\* Based on \$23.29 an hour

# SPECIAL OPERATIONS UNIT 2015 – 9 Months

# Arrests	85
Consensual Contacts	4
Search Warrants	23
Probation/Parole Searches	26
PRCS	31
Guns Seized	18
Marijuana Grows	6
Marijuana (Plants) Seized	4094
Marijuana (Processed) Seized	2328.9 g
Meth Seized	857.1g
Cocaine Seized	3378.9g
Heroin Seized	156.2g
Ecstasy Seized	158
Prescription Drugs (grams)	35

#### SWAT CALL-OUTS 2015 – 9 Months

**TOTAL OPERATIONS: 3** 

- 1 Hostage Rescue
- 2 Search Warrants (Outside Assist)

### **BUREAU OF FIELD SERVICES**

### CALLS FOR SERVICE 2014 vs. 2015 January – September

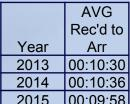
PRIORITY	2014-9mo	2015-9mo	%CHANGE
1	6,379	6,165	-3.4%
2	28,847	29,463	2.1%
3	20,162	21,697	7.6%
4	3,560	3,510	-1.4%
5	2,021	2,259	11.8%
TOTALS	60,969	63,094	3.5%

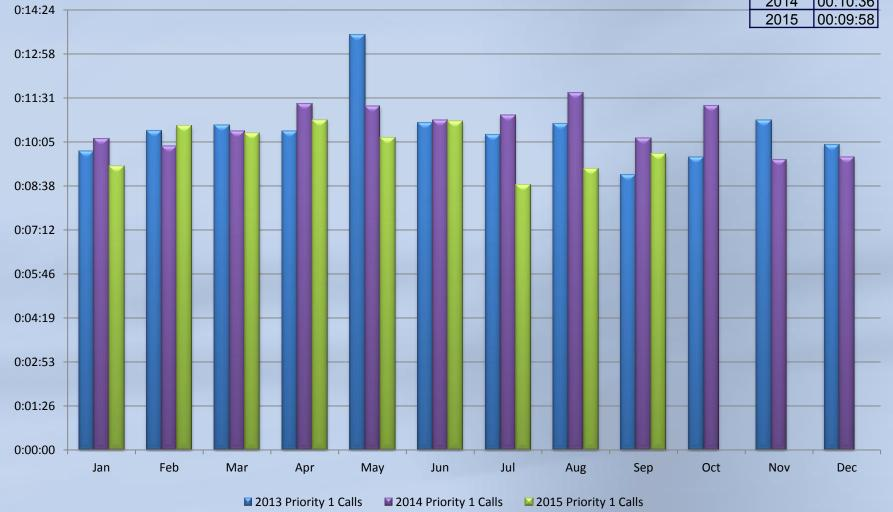
HOW REC'D	2014-9mo	2015-9mo	%CHANGE
OFFICER ON-VIEW	7,161	9,668	35.0%
PHONE	53,525	53,075	-0.8%
*OTHER	283	351	24.0%
TOTALS	60,969	63,094	3.5%

\*Calls For Service which usually are reported at the Station, via teletype or other non-typical means.

#### **CALL RECEIVED to OFFICER ARRIVED**

**Priority 1 Response Times 2013-2014-2015 Comparison** 





# TRAFFIC STATISTICS 2014 vs. 2015

TRAFFIC CALLS FOR SERVICE					
CLOSE CLASS	2014-9mo	2015-9mo	%CHANGE		
ACCIDENT – NO INJURY	973	922	-5.2%		
ACCIDENT – WITH INJURY	185	229	23.8%		
DUI - MISDEMEANOR	159	157	-1.3%		
OTHERS	23	59	156.5%		
DUI - FELONY	3	4	33.3%		
TOTAL	1343	1371	2.1%		

	2014-9mo	2015-9mo	%CHANGE
TRAFFIC FATALITIES	1	5	400.0%

#### K-9 PROGRAM 2015 – 9 Months

- 307 Deployments
- 94 Arrests
- 9 16 Physical Apprehensions
- 2 Demonstrations

The Antioch Police Department currently has 5 certified working teams and one vacancy.

Officer Bledsoe and K9 Danto completed narcotics detection school in August.

#### RESERVES 2015 – 9 Months

- 3 Reserve officers participated in Field Services functions, Special Events, Vehicle Abatement, Homeless Encampment issues, High School Graduation traffic control and Special Details.
- They worked a total of 955 hours in the 1<sup>st</sup> 9 months of 2015.
- One Reserve is currently off due to a non Reserve related injury.

# CRIME SUPPRESSION DETAILS January – September 2015

#OPERATIONS	54
# <u>CASES</u> Involved	224
#ARRESTED	275
#GUNS SEIZED	14
#Enforcement Contacts	1217
# <u>Citations</u>	201

## **CURRENT STAFFING LEVELS**

### **STAFFING**

- 102 Authorized Sworn positions including the Chief
- 88 Full-time positions are filled.
- 2 Per-Diem Command Staff
- 2 Recruits began the academy on May 18, 2015.
  They are set to graduate November 13, 2015.
- 2 Recruits began the academy on September 21.
  They are set to graduate March 18, 2016.


### **RECRUITMENTS AND HIRING**

- 1 Lateral has a start date of November 2.
- 2 Laterals are in background / medical process.
- 3 Entry level applicants are in background / medical process.
- Police recruitments remain open.
- CSO recruitments are now open.

#### **SWORN POLICE OFFICER STAFFING** 11/01/2013 – 10/22/2015

	Number of Hires
Sworn Police	28

Separations					
Retirements Resignations Terminations of Separations					
12	6	4	22		



- There are 2 Police Trainees who are scheduled to graduate the Academy on 11/13/15.
- There are also 2 Police Trainee that began the Academy in September.

# POLICE DEPARTMENT RECRUITMENT January – September 2015

TYPE OF RECRUITMENT	NUMBER OF APPLICANTS	INVITED TO ORAL BOARDS	PLACED ON ELIGIBILTY LIST
Lateral	34	12	8
Academy Graduate/Student*	199	35	15
Police Trainee *	983	138	56
TOTAL	1216	185	79

<sup>\*</sup> An additional group of applicants applied in the time frame listed, but are still completing the process and are not included in the numbers above.

# **NEW DEVELOPMENTS**

### **NEW HIRES**





# Candy Give-Away

 October 31, 2015 – APD Community Room from 3 P.M. to 5 P.M.

## Antioch Police Activities League

Antioch PAL Charity Golf Tournament - \$48,433

# **EBRCS**

Status Update

# Questions?